

Objective. Independent. Effective.™



Cancer Claim Cost Table Work Group

Brad Spenney, MAAA, FSA Chairperson, Cancer Claim Cost Table Work Group American Academy of Actuaries

Wednesday, November 18, 2015





Objectives

- The CCCTWG was formed to collect industry cancer insurance product claim data to form updates to the current valuation standard (1985 cancer claim cost tables)
- Secondary output would be tables that actuaries could use in pricing
- Data collection limited to first occurrence and hospitalization benefits



Copyright © 2015 American of Academy of Actuaries. All Rights Reserved. Copyright © 2015 Society of Actuaries. All Rights Reserved.

May not be reproduced without expressed permission



Current Status

- Graduated tables have been produced
- Loading method has been approved
- Loaded tables have been developed
- Sample reserves have been calculated

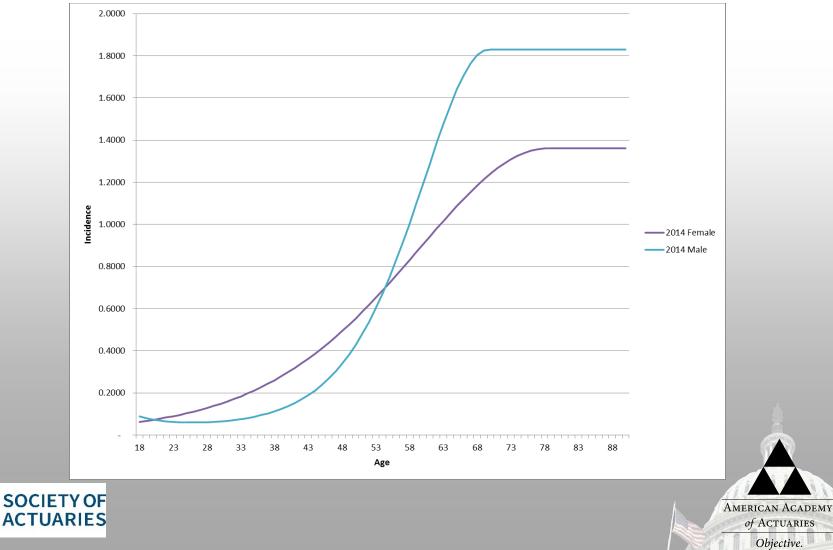


Copyright © 2015 American of Academy of Actuaries. All Rights Reserved. Copyright © 2015 Society of Actuaries. All Rights Reserved.

May not be reproduced without expressed permission



First Occurrence Rates

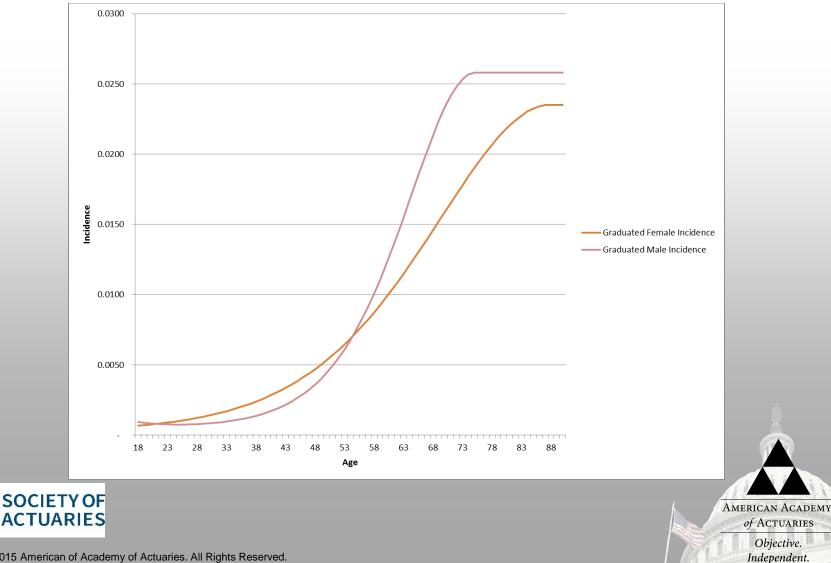


Copyright © 2015 American of Academy of Actuaries. All Rights Reserved. May not be reproduced without expressed permission. Independent.

Effective.™

- nettanni

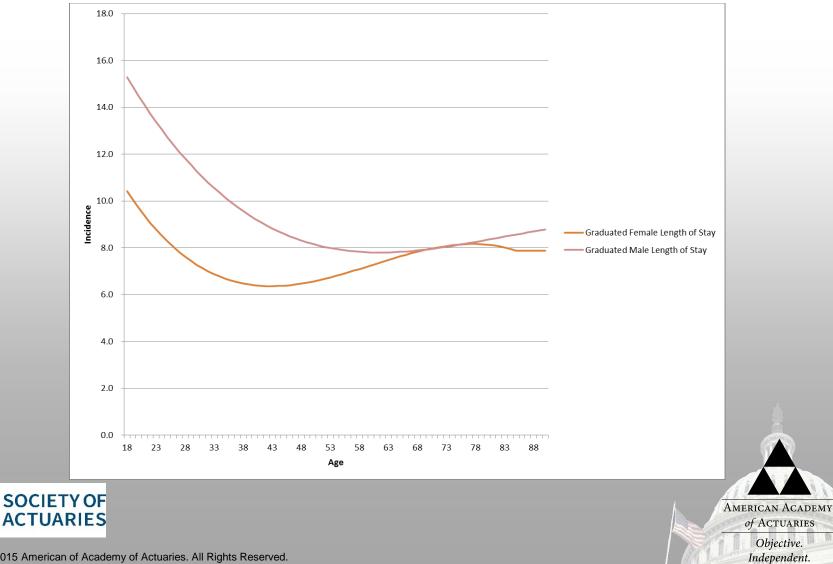
Each Payment Hospital Incidence



Copyright © 2015 American of Academy of Actuaries. All Rights Reserved. May not be reproduced without expressed permission.

- HETERNER

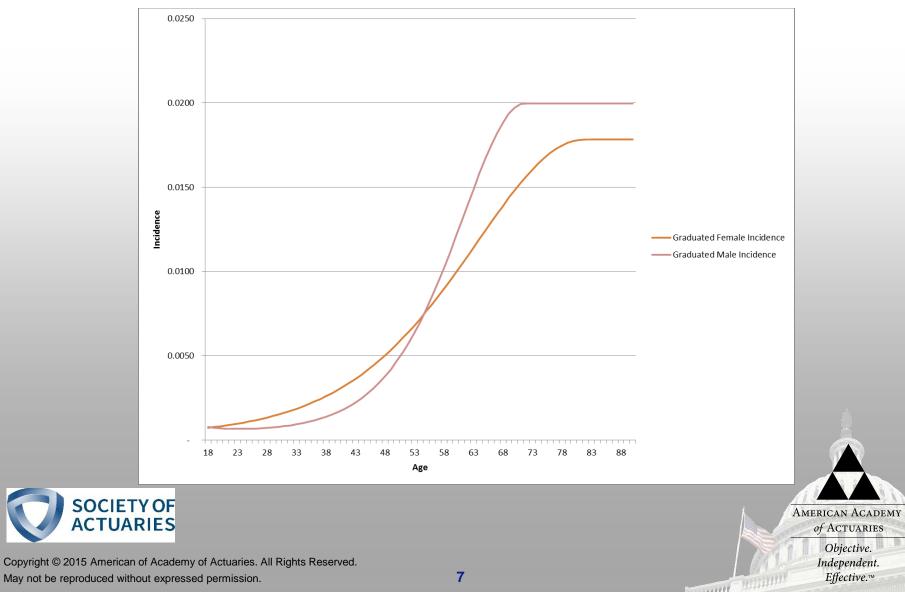
Each Payment Hospital Length of Stay



Copyright © 2015 American of Academy of Actuaries. All Rights Reserved. May not be reproduced without expressed permission.

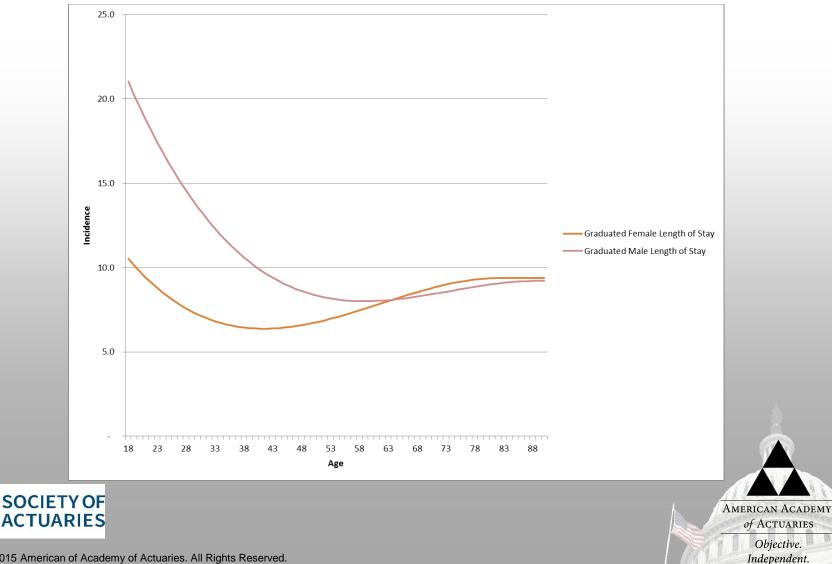
- mettiller

All Payment Hospital Incidence



May not be reproduced without expressed permission.

All Payment Hospital Length of Stay



Copyright © 2015 American of Academy of Actuaries. All Rights Reserved. May not be reproduced without expressed permission.

- HERRICH - HERRICH

Table Loading

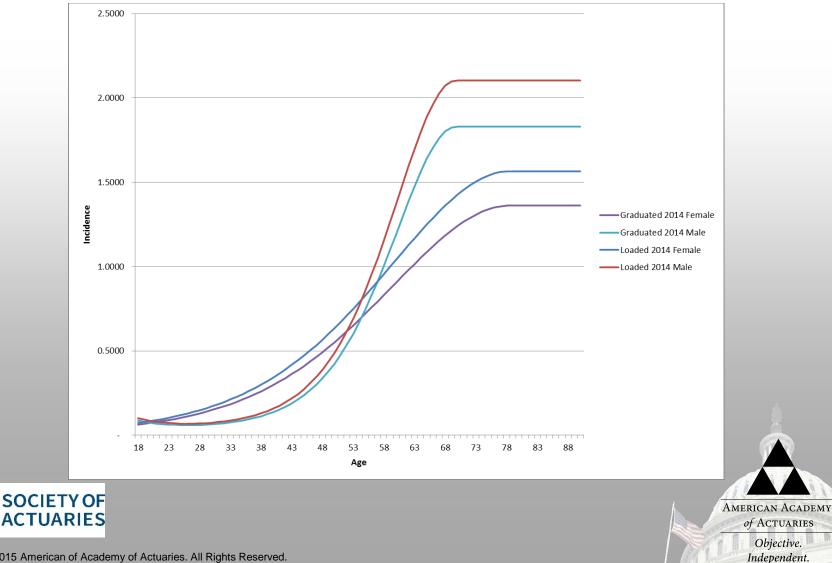
- Conducted analysis to cover at least 80% of companies in the study
- Results show:
 - 15% for first occurrence
 - 7% for all payment hospitalization
 - 9% for each payment hospitalization
- Lengthy discussion of possible simplification
- Applied the above loads to the incidence tables



Copyright © 2015 American of Academy of Actuaries. All Rights Reserved. May not be reproduced without expressed permission.



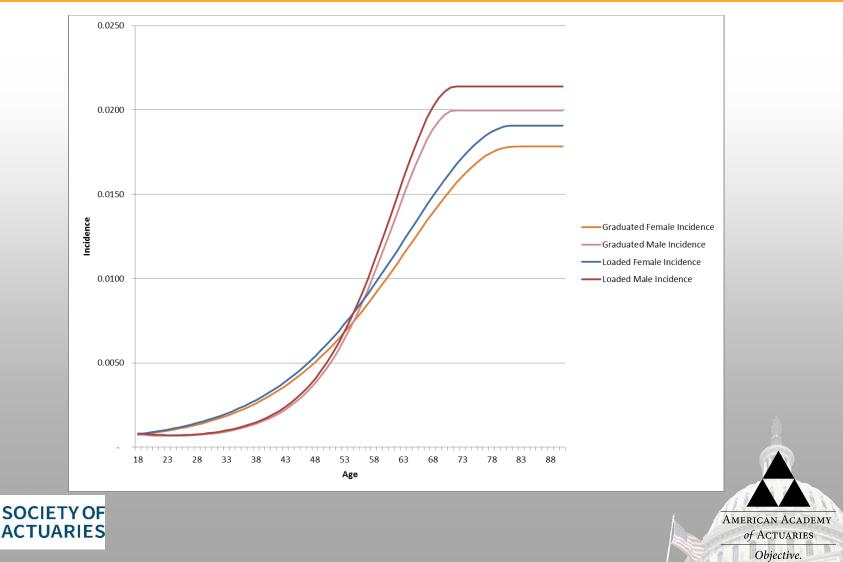
First Occurrence Load Demonstration



Copyright © 2015 American of Academy of Actuaries. All Rights Reserved. May not be reproduced without expressed permission.

- Herrick - Herricken

All Payment Hospital Load Demonstration

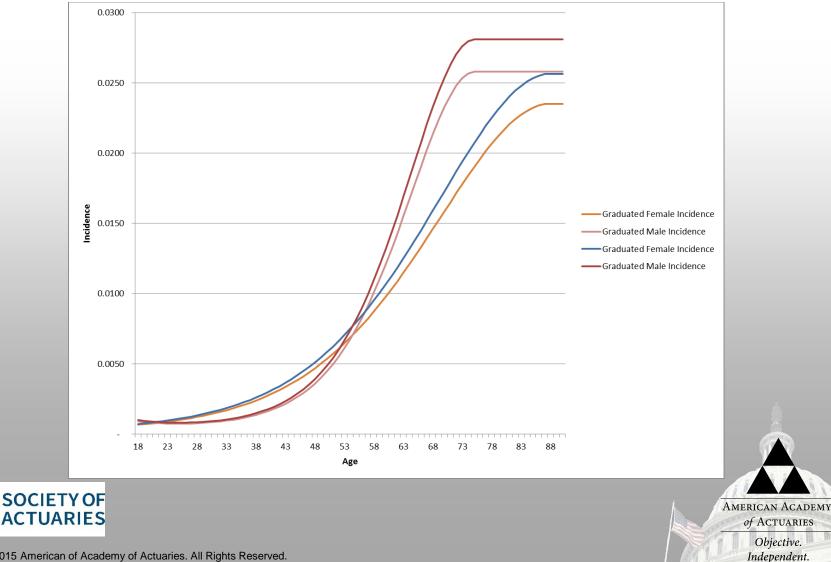


Copyright © 2015 American of Academy of Actuaries. All Rights Reserved. May not be reproduced without expressed permission. Independent.

Effective.™

- HOLENNE

Each Payment Hospitalization Load Demonstration



Copyright © 2015 American of Academy of Actuaries. All Rights Reserved. May not be reproduced without expressed permission.

Name - Noticelle

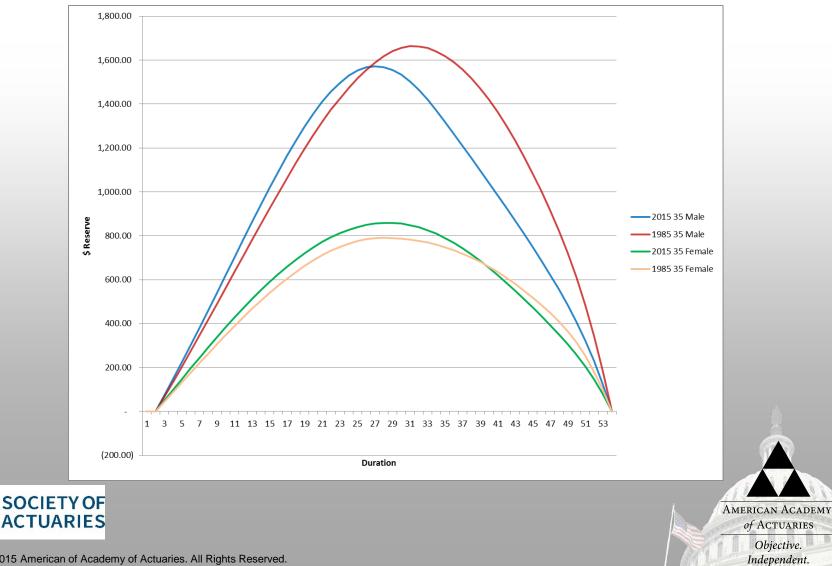
Reserve Comparisons

- Comparisons to 1985 table
- First occurrence (\$10,000 benefit)
- Each payment hospitalization (\$100 per day benefit)



Copyright © 2015 American of Academy of Actuaries. All Rights Reserved. May not be reproduced without expressed permission.





Copyright © 2015 American of Academy of Actuaries. All Rights Reserved. May not be reproduced without expressed permission.

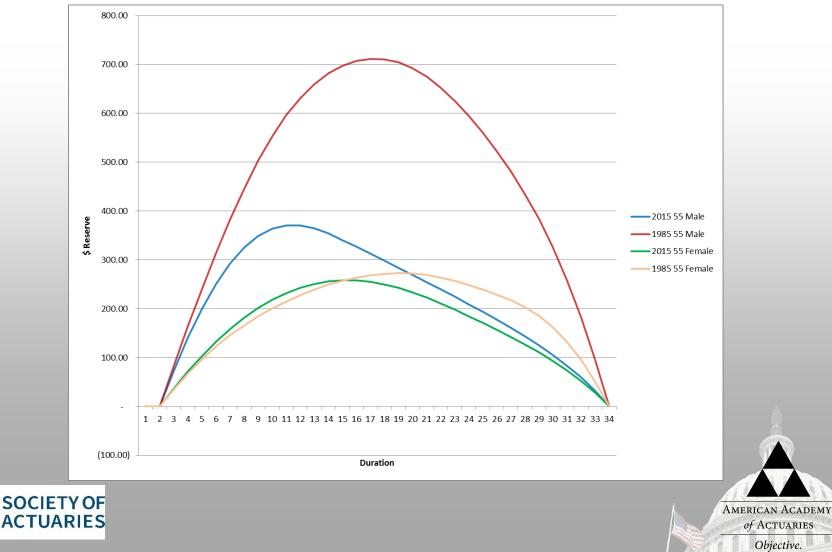
- HELERINE



Copyright © 2015 American of Academy of Actuaries. All Rights Reserved. May not be reproduced without expressed permission. Independent.

Effective.™

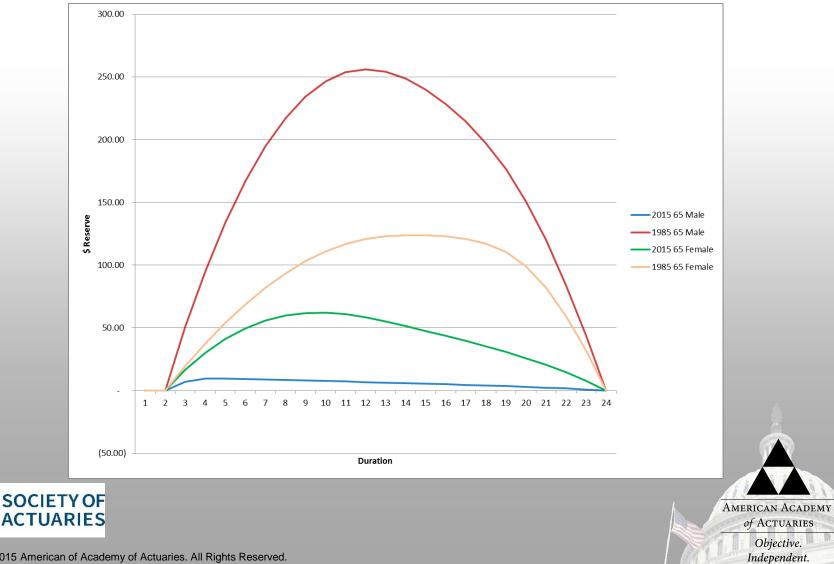
- HELERINE



Copyright © 2015 American of Academy of Actuaries. All Rights Reserved. May not be reproduced without expressed permission. Independent.

Effective.™

- nettiller

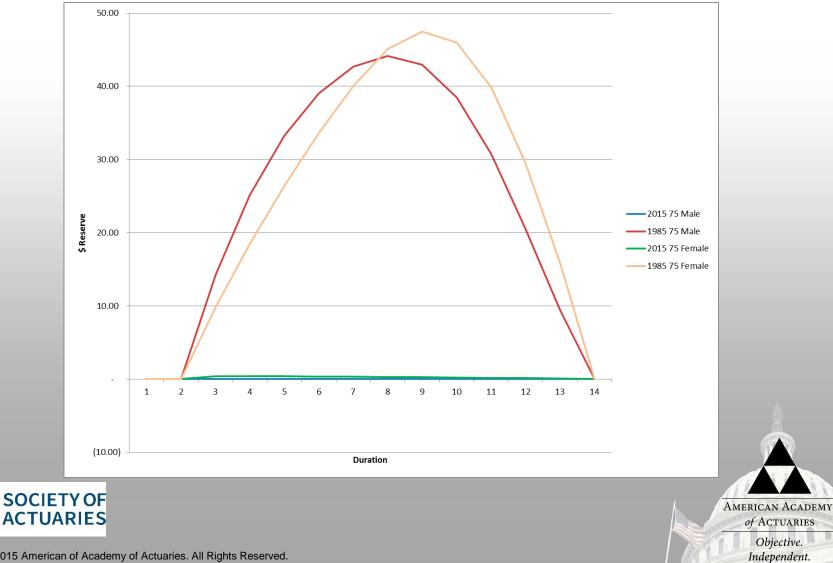


17

- HELERINE

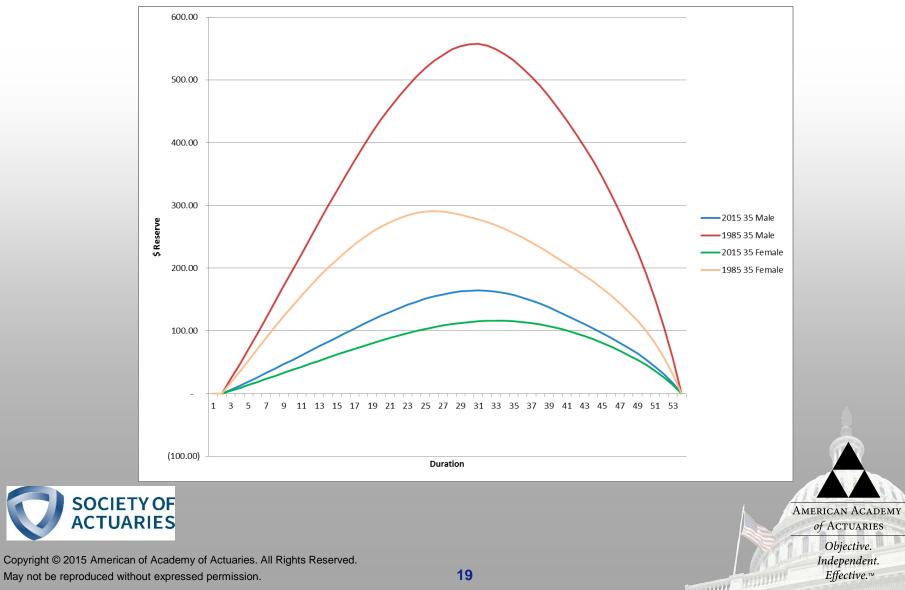
Effective.™

Copyright © 2015 American of Academy of Actuaries. All Rights Reserved. May not be reproduced without expressed permission.

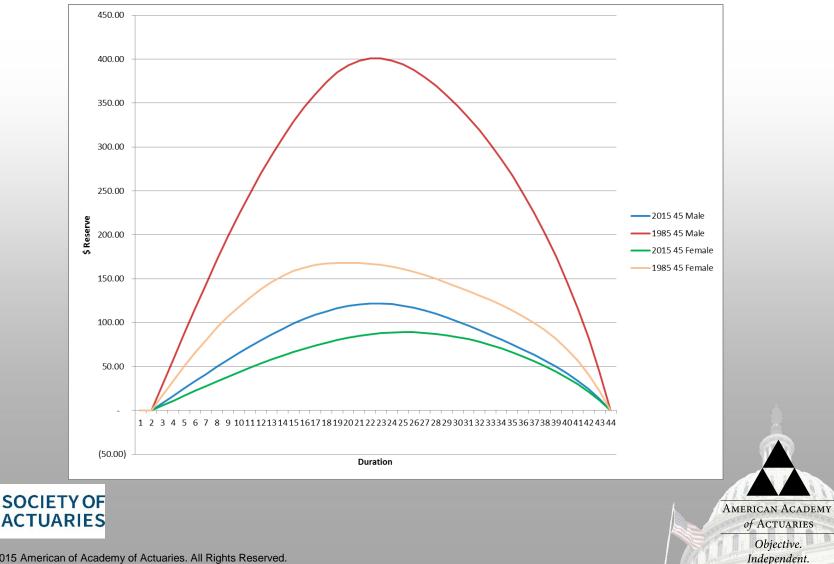


Copyright © 2015 American of Academy of Actuaries. All Rights Reserved. May not be reproduced without expressed permission.

- nettallit

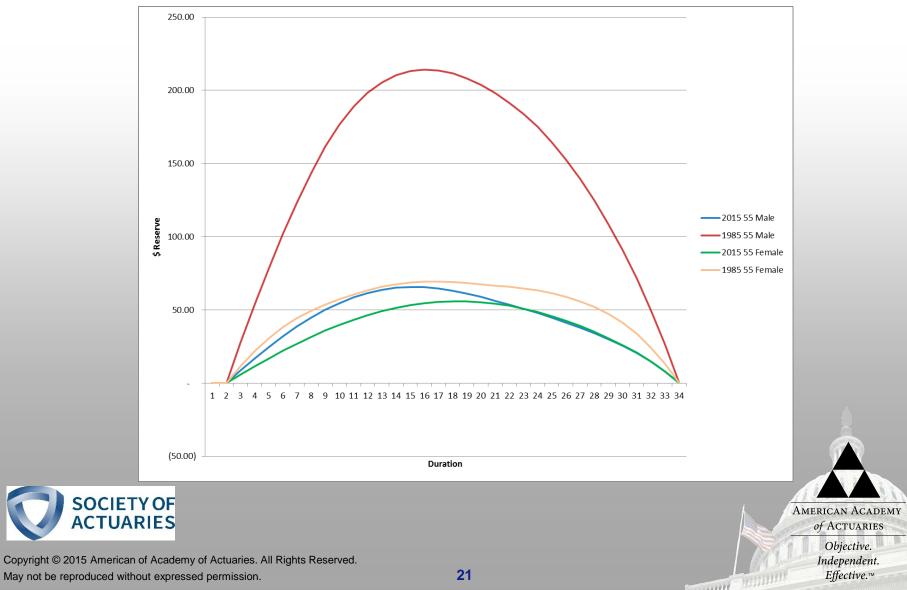


May not be reproduced without expressed permission.

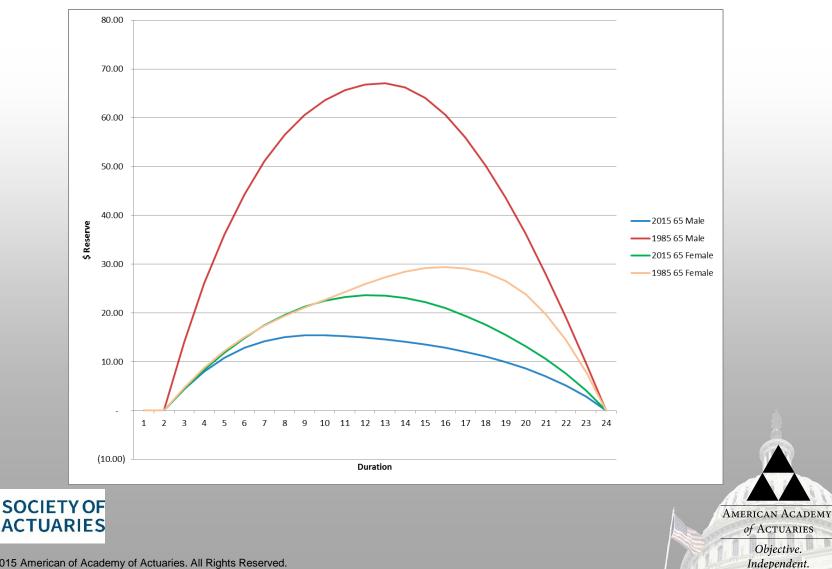


Copyright © 2015 American of Academy of Actuaries. All Rights Reserved. May not be reproduced without expressed permission.

- nettiller

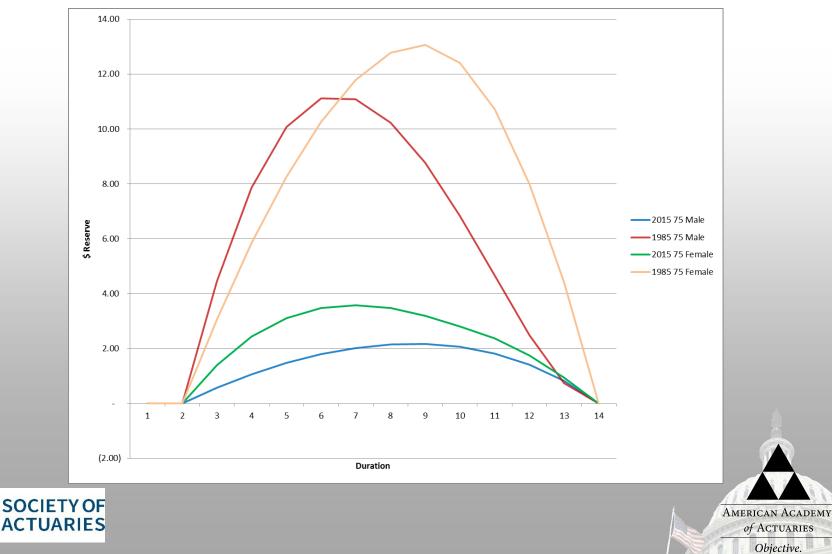


May not be reproduced without expressed permission.



Copyright © 2015 American of Academy of Actuaries. All Rights Reserved. May not be reproduced without expressed permission.

- nettiller



Copyright © 2015 American of Academy of Actuaries. All Rights Reserved. May not be reproduced without expressed permission.

23

Independent. Effective.™

- nettiller

Next Steps

- Make decisions on remaining components (e.g., extend ages, factors for hospitalization limits)
- Draft work group report
- Address any HATF requests for information
- Work with HATF on implementation



Copyright © 2015 American of Academy of Actuaries. All Rights Reserved. May not be reproduced without expressed permission.





David Linn Health Policy Analyst American Academy of Actuaries 1850 M St., NW (Suite 300) Washington, DC 20036 202-223-8196

linn@actuary.org



Copyright © 2015 American of Academy of Actuaries. All Rights Reserved. May not be reproduced without expressed permission.

